
# LOOKING FOR MORE WORDS? HEAD TO UGAMES.COM/WORDLET ADDITIONAL WORDS AND HINTS

Have fun playing our other games!



Anti Monopoly Ages 8+

Kids On Stage Ages 3+



Kids on Stage

The Charades Game for Kids

Plant Backs


Plant Backs

Scavenger Hunt Ages 6+

© 2024 University Games Corporation, San Francisco, CA 94110. 5-Letter Wordlet is a trademark of University Games Corporation. All Rights Reserved. Retain this information for future reference. MADE IN INDIA.




AGES 8 AND UP 2 TO 4 PLAYERS



# 5-LETTER WORDLET

**A Confounding Word Strategy Game** 



INSTRUCTIONS

### Contents:

200 Secret Word Cards 90 Green and Blue Answer Chips 3 Guessing Boards 3 Dry Erase Markers

# **Object of the Game:**

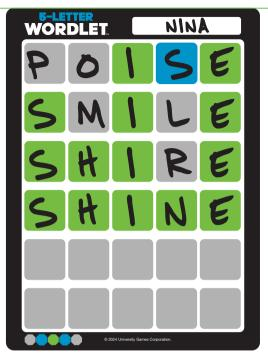
Be the first player to correctly guess five secret words.

### Setup:

Shuffle the deck of Secret Word Cards and place them face down so they are accessible to all players. Stack the Answer Chips in a pile by the Secret Word Cards. Place the Guessing Boards and Dry Erase Markers so they are accessible to all players.

### **How to Play:**

- 1. The youngest player begins the game as the Word Master and selects a Word Card from the top of the deck. This will be the secret word for the round. All other players begin the game as Word Guessers, taking a Guessing Board and Dry Erase Marker and writing their names in the space provided at the top of the Board.
- 2. At the same time, all Word Guessers begin to write down their first guesses for the secret word on the first line of the Guessing Board (Word Guessers should keep their Guessing Boards out of sight from other Guessers). When Word Guessers have finished writing a guess, they hand their Guessing Boards to the Word Master for review.
- 3. The Word Master then reviews and adds Answer Chips to the Word Guessers' Boards as follows:
  - Place a **GREEN** Chip under letters on the Board that are in the secret word and in the right place on the Board.
  - Place a BLUE Chip under letters in the grid that are in the secret word but are not in the correct place on the Board.
  - Place no Chips under letters on the Board that do not appear in the secret word.



### **EXAMPLE BOARD**

Row 1: Letters I and E appear in the word and are in the correct place. The letter S appears in the word in a different place. Letters P and O do not appear in the word.

Row 2: Letters S, I and E appear in the word and are in the correct place. Letters M and L do not appear in the word.

Row 3: Letters S, H, I and E appear in the word and are in the correct place. The letter R does not appear in the word.

**Row 4:** The secret word is SHINE!

- 4. Once the Word Master returns a Guessing Board, Word Guessers review the placement of the Answer Chips and write their next guess in the proceeding line of their Guessing Board. Once Word Guessers write their next guess, they immediately pass their Guessing Board to the Word Master for review.
- 5. The round ends when either a Word Guesser correctly guesses the secret word, or all Word Guessers have filled their Guessing Boards with incorrect answers. The first Word Guesser to successfully guess the secret word collects the Secret Word Card for the round. If no Word Guessers can guess the secret word, the Word Master collects the Card. In the case of a tie, the Word Master decides the winner of the Secret Word Card.
- 6. Play continues clockwise with the next player taking the role of Word Master and all other players taking the role of Word Guessers.

# Winning the Game:

The game ends when one player has collected five Secret Word Cards. That player is the 5-Letter Wordlet winner.